## GPP TRANSIENT VOLTAGE SUPPRESSOR 400 WATT PEAK POWER 1.0 WATT STEADY STATE

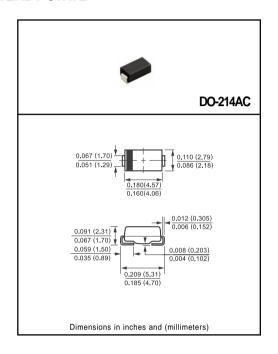
#### **FEATURES**

- \* Plastic package has underwriters laboratory
- \* Glass passivated chip construction
- \* 400 watt surage capability at 1ms
- \* Excellent clamping capability
- \* Low zener impedance
- \* Fast response time

Ratings at 25 °C ambient temperature unless otherwise specified.

#### MAXIMUM RATINGS AND ELECTRICAL CHARACTERISTICS

Ratings at 25 °C ambient temperature unless otherwise specified.



### DEVICES FOR BIPOLAR APPLICATIONS

# For Bidirectional use C or CA suffix for types TFMAJ5.0 thru TFMAJ170 Electrical characteristics apply in both direction

#### MAXIMUM RATINGS (At TA = 25°C unless otherwise noted)

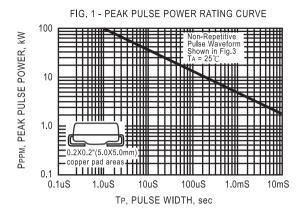
RATINGS	SYMBOL	VALUE	UNITS
Peak Power Dissipation with a 10/1000uS (Note 1,2,5 Fig.1)	РРРМ	Minimum 400	Watts
Peak Pulse Current with a 10/1000uS waveform ( Note 1, Fig.2 )	Іррм	SEE TABLE 1	Amps
Steady State Power Dissipation (Note 3)	PM(AV)	1.0	Watts
Peak Forward Surge Current per Fig.5 (Note 3)	IFSM	40	Amps
Maximum Instantaneous Forward Voltage at 25A (Note 4)	VF	3.5	Volts
Operating and Storage Temperature Range	Тл, Тата	-55 to + 150	۰C

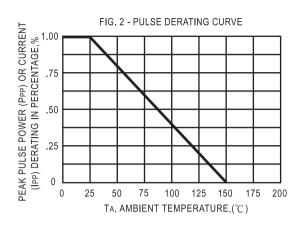
NOTES: 1. Non-repetitive current pulse, per Fig.3 and derated above TA = 25°C per Fig.2.

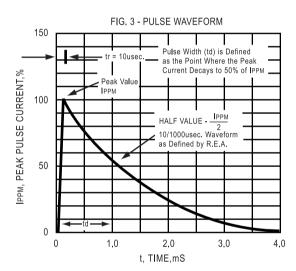
- 2. Mounted on 0.2 X 0.2" (5.0 X 5.0mm) copper pad to each terminal.
- 3. Lead temperature at TL = 25°C
- 4. Measured on 8.3mS single half sine-wave duty cycle = 4 pules per minute maximum.
- 5. Peak pulse power waveform is 10/1000uS.

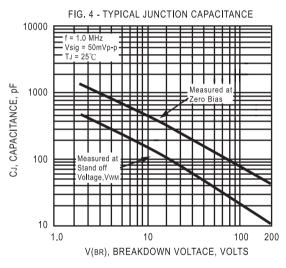
1998-8

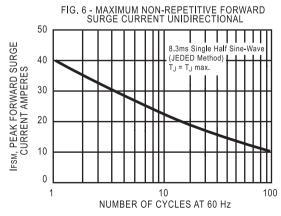
## RATING AND CHARACTERISTIC CURVES (TFMAJ5.0 THRU TFMAJ170CA)













## TRANSIENT VOLTAGE SUPPRESSORS

400W SERIES TVS DIODES / DO-214AC ( CASE 2 ) 400W

	Breakdown Voltage		Reverse	Maximum	Maximum	Maximum	
TYPE		BR Its)	@Іт	Stand off Voltage	Reverse Leakage	Peak Pulse Current	Clamping Voltage
	MIN.	MAX.	(mA)	Vwm (Volts)	at Vwm ID(uA)	IPPM (Amps)	at IPPM Vc (Volts)
TFMAJ5.0	6.40	7.30	10	5.0	800.0	32.0	9.6
TFMAJ5.0A	6.40	7.00	10	5.0	800.0	34.0	9.2
TFMAJ6.0	6.67	8.15	10	6.0	800.0	27.6	11.4
TFMAJ6.0A	6.67	7.37	10	6.0	800.0	30.5	10.3
TFMAJ6.5	7.22	8.82	10	6.5	500.0	25.6	12.3
TFMAJ6.5A	7.22	7.98	10	6.5	500.0	28.0	11.2
TFMAJ7.0	7.78	9.51	10	7.0	200.0	23.6	13.3
TFMAJ7.0A	7.78	8.86	10	7.0	200.0	26.0	12.0
TFMAJ7.5	8.33	10.2	1.0	7.5	100.0	22.0	14.3
TFMAJ7.5A	8.33	9.21	1.0	7.5	100.0	24.4	12.9
TFMAJ8.0	8.89	10.9	1.0	8.0	50.0	21.0	15.0
TFMAJ8.0A	8.89	9.83	1.0	8.0	50.0	23.0	13.6
TFMAJ8.5	9.44	11.5	1.0	8.5	10.0	19.8	15.9
TFMAJ8.5A	9.44	10.4	1.0	8.5	10.0	21.8	14.4
TFMAJ9.0	10.0	12.2	1.0	9.0	5.0	18.6	16.9
TFMAJ9.0A	10.0	15.0	1.0	9.0	5.0	20.4	15.4
TFMAJ10	11.1	13.6	1.0	10.0	5.0	16.7	18.8
TFMAJ10A	11.1	12.3	1.0	10.0	5.0	18.5	17.0
TFMAJ11	12.2	14.9	1.0	11.0	5.0	15.6	20.1
TFMAJ11A	12.2	13.5	1.0	11.0	5.0	17.3	18.2
TFMAJ12	13.3	16.3	1.0	12.0	5.0	14.3	22.0
TFMAJ12A	13.3	14.7	1.0	12.0	5.0	15.8	19.9
TFMAJ13	14.4	17.6	1.0	13.0	5.0	13.0	23.8
TFMAJ13A	14.4	15.9	1.0	13.0	5.0	14.6	21.5
TFMAJ14	15.6	19.1	1.0	14.0	5.0	12.2	25.8
TFMAJ14A	15.6	17.2	1.0	14.0	5.0	13.5	23.2
TFMAJ15	16.7	20.4	1.0	15.0	5.0	11.7	26.9
TFMAJ15A	16.7	18.5	1.0	15.0	5.0	12.9	24.4
TFMAJ16	17.8	21.8 19.7	1.0	16.0	5.0	10.9	28.8
TFMAJ16A TFMAJ17	17.8 18.9	23.1	1.0 1.0	16.0 17.0	5.0 5.0	12.0 10.3	26.0 30.5
TFMAJ17	18.9	20.9	1.0	17.0	5.0	11.4	27.6
TFMAJ17A	20.0	24.2	1.0	18.0	5.0	9.7	32.2
TFMAJ18A	20.0	22.1	1.0	18.0	5.0	10.7	29.2
TFMAJ20	22.2	27.1	1.0	20.0	5.0	8.7	35.8
TFMAJ20A	22.2	24.5	1.0	20.0	5.0	9.7	32.4
TFMAJ22	24.4	29.8	1.0	22.0	5.0	8.0	39.4
TFMAJ22A	24.4	26.9	1.0	22.0	5.0	8.8	35.5
TFMAJ24	26.7	32.6	1.0	24.0	5.0	7.3	43.0
TFMAJ24A	26.7	29.5	1.0	24.0	5.0	8.0	38.9
TFMAJ26	28.9	35.3	1.0	26.0	5.0	6.7	46.6
TFMAJ26A	28.9	31.9	1.0	26.0	5.0	7.4	42.1
TFMAJ28	31.1	38.0	1.0	28.0	5.0	6.3	50.1
TFMAJ28A	31.1	34.4	1.0	28.0	5.0	6.9	45.4
TFMAJ30	33.3	40.7	1.0	30.0	5.0	5.8	53.5
TFMAJ30A	33.3	36.8	1.0	30.0	5.0	6.5	48.4
TFMAJ33	36.7	44.9	1.0	33.0	5.0	5.3	59.0
TFMAJ33A	36.7	40.6	1.0	33.0	5.0	5.9	53.3
TFMAJ36	40.0	48.9	1.0	36.0	5.0	4.8	64.3
TFMAJ36A	40.0	44.2	1.0	36.0	5.0	5.4	58.1



## TRANSIENT VOLTAGE SUPPRESSORS

## 400W SERIES TVS DIODES / DO-214AC ( CASE 2 ) 400W

	Breakdown Voltage		Reverse	Maximum	Maximum	Maximum	
TYPE	VBR (Volts)		@Іт	Stand off Voltage	Reverse Leakage	Peak Pulse Current	Clamping Voltage
	MIN.	MAX.	(mA)	Vwm (Volts)	at VwM ID(uA)	IPPM (Amps)	at IPPM VC (Volts)
TFMAJ40	44.4	54.3	1.0	40	5.0	4.4	71.4
TFMAJ40A	44.4	49.1	1.0	40	5.0	4.8	64.5
TFMAJ43	47.8	58.4	1.0	43	5.0	4.1	76.7
TFMAJ43A	47.8	52.8	1.0	43	5.0	4.5	69.4
TFMAJ45	50.0	61.1	1.0	45	5.0	3.9	80.3
TFMAJ45A	50.0	55.3	1.0	45	5.0	4.3	72.7
TFMAJ48	53.3	65.1	1.0	48	5.0	3.6	85.5
TFMAJ48A	53.3	58.9	1.0	48	5.0	4.0	77.4
TFMAJ51	56.7	69.3	1.0	51	5.0	3.4	91.1
TFMAJ51A	56.7	62.7	1.0	51	5.0	3.8	82.4
TFMAJ54	60.0	73.3	1.0	54	5.0	3.2	96.3
TFMAJ54A	60.0	66.3	1.0	54	5.0	3.6	87.1
TFMAJ58	64.4	78.7	1.0	58	5.0	3.0	103
TFMAJ58A	64.4	71.2	1.0	58	5.0	3.3	93.6
TFMAJ60	66.7	81.5	1.0	60	5.0	2.9	107
TFMAJ60A	66.7	73.7	1.0	60	5.0	3.2	96.8
TFMAJ64	71.1	86.9	1.0	64	5.0	2.7	114
TFMAJ64A	71.1	78.6	1.0	64	5.0	3.0	103
TFMAJ70	77.8	95.1	1.0	70	5.0	2.5	125
TFMAJ70A	77.8	86.0	1.0	70	5.0	2.7	113
TFMAJ75	83.3	102	1.0	75	5.0	2.3	134
TFMAJ75A	83.3	92.1	1.0	75	5.0	2.6	121
TFMAJ78	86.7	106	1.0	78	5.0	2.2	139
TFMAJ78A	86.7	95.8	1.0	78	5.0	2.5	126
TFMAJ85	94.4	115	1.0	85	5.0	2.0	151
TFMAJ85A	94.4	104	1.0	85	5.0	2.2	137
TFMAJ90	100	122	1.0	90	5.0	1.9	160
TFMAJ90A	100	111	1.0	90	5.0	2.1	146
TFMAJ100	110	136	1.0	100	5.0	1.7	179
TFMAJ100A	110	123	1.0	100	5.0	1.9	162
TFMAJ110	122	149	1.0	110	5.0	1.6	196
TFMAJ110A	122 133	135 163	1.0	110	5.0	1.7	177
TFMAJ120 TFMAJ120A	133	163	1.0	120 120	5.0	1.4	214 193
TFMAJ120A TFMAJ130	144	176	1.0	130	5.0 5.0	1.6	231
TFMAJ130 TFMAJ130A	144	159	1.0	130	5.0	1.3	
TFMAJ130A TFMAJ150	167	204	1.0 1.0	150	5.0	1.5 1.1	209 268
TFMAJ150 TFMAJ150A	167	185	1.0	150	5.0	1.3	243
TFMAJ160	178	218	1.0	160	5.0	1.0	287
TFMAJ160A	178	197	1.0	160	5.0	1.0	259
TFMAJ170	189	231	1.0	170	5.0	1.0	304
TFMAJ170	189	209	1.0	170	5.0	1.1	275
I FIVIAJ I / UA	109	_ ∠∪9	1.0	170	0.0	1.1	2/5

NOTES: 1. VBR measured after I<sub>T</sub> applied for 300ms. I<sub>T</sub> = square pluse or equivalent.



<sup>2.</sup> For bidirectional use C or CA suffixs for all types (ex. TFMAJ5.0C,TFMAJ170CA) electrical characteristics apply in both directions.

<sup>3.</sup> For bidirectional types having  $V_{WM}$  of 10 volts and less, the  $I_D$  limit is doubled.